





The Athena Release Notes provide brief summaries of the newest features rolled out with each software update in Athena. Within this version, clients can visit with updates concerning their daily workflows for both Routing Management and Time and Attendance.

Education Logistics, Inc. Confidential Information. Do not communicate, disclose or make available all or any part of this document without permission.






Table of Contents



Routing Management Features

Shifting Bell Times	05
Runs In Play - Bell Times Modal	05
Bell Times Modal > Trips Layer	06
Suggest Deletion > Student Download	06
Student Photos in Reports	07
Mirrored Runs	07
Standard Report Updates	08



- "+ " FR

0

0



•

27

0

32.

Z

.

Routing Management Features

0





Shifting Bell Times

Athena 1.69 allows users the option to shift bell times and early late windows for a school and have the option for stops times on runs changing based on the new window times. Users can choose one of four options: 1) Leave all stop times on runs at their current times prior to shift processing. 2) Adjust stop times on runs where time at school is outside of the new bell time

Shift Bell Time						
Minute +	🗌 do Cluster Schools 🗌 d					
Туре	Options					
ARRIVAL	Adjust stop times if needed & clear locks					
DEPART	Adjust stop times if needed & not locked					
	Leave all time at stop times unchanged					
	Adjust all stop times & clear locks					

windows.

3) Adjust all stop times on runs to the new bell time windows.

4) Adjusting stop times and clearing locks to allow for updated changes.



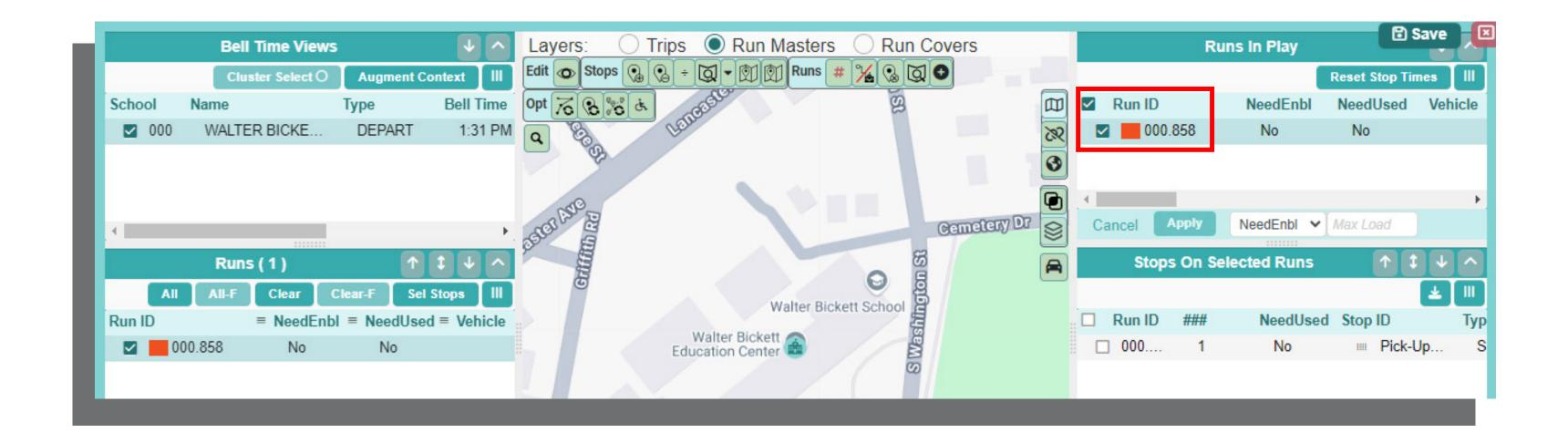


Linked Guide

Runs In Play - Bell Times Modal

Within the new release of Athena, Runs will automatically be checked within the Runs In Play card in the Bell Times Modal within Data Management > Runs, and

Data Management > Students.

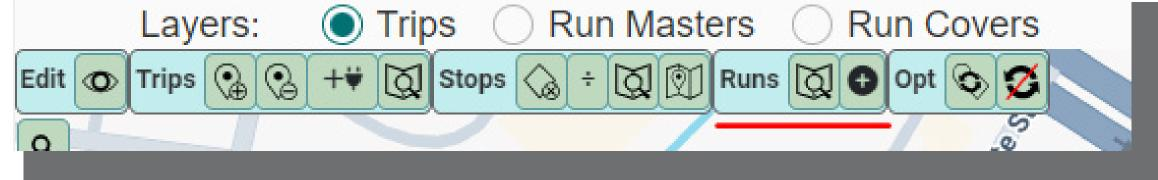






Bell Times Modal > Trips Layer

In the 1.69 release of Athena, users can now see the Display all Runs at current Zoom level and the Display all runs in window tools within the Bell Times Modal in Data Management.





Linked Guide **Coming Soon**

Suggest Deletion > Student

This release of Athena includes the option for users

to add an "Export Deletion Records" option under the "Functions" tab of the student import.

ities » Student Import							Active Data Area				
/									Functions 🚽 🛛 Imp	ort Timeline	
									 Initialize Run Geolocation 		С
									Import	< C	lea
Notes	Special Need Status	To School TR Status	From School TR Status	No-rider	Rider Type	ignore import	Geolocation	Scho	€ Import & Find Serv	vice e	
		Imported	Import Failed	true			Unchanged	• ок	🔟 Delete		
		Import Failed	Import Failed	true			Unchanged	• ок	🛓 Export Error Recor	rds	
									🛃 Export Suggest De	eletion	

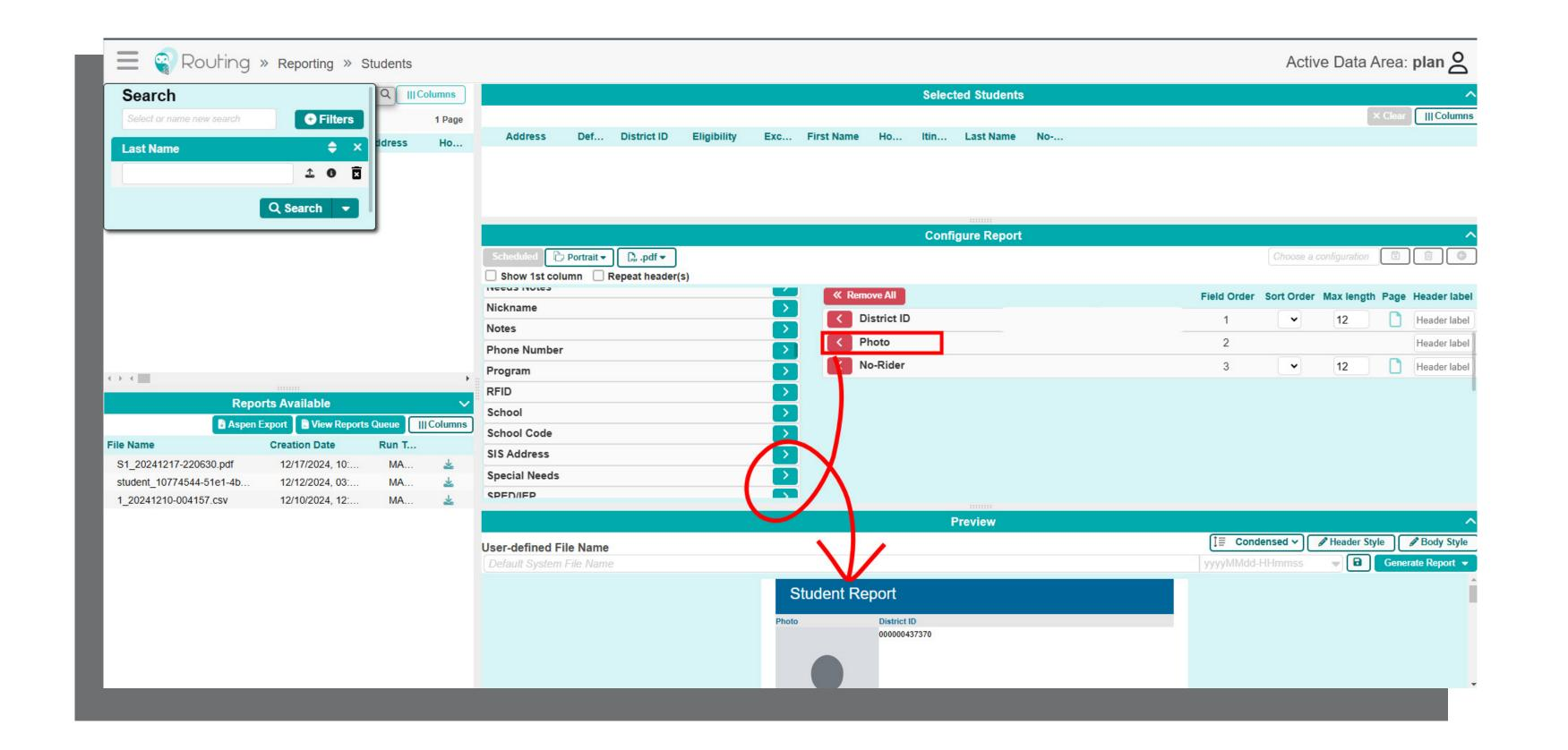


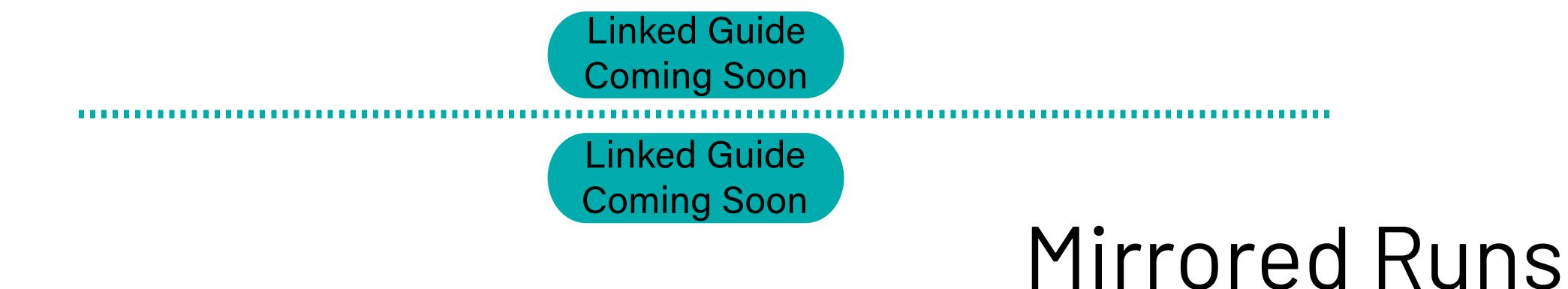
Download



Student Photos in Reports

The 1.69 release of Athena includes the ability to add student photos to reports such as run and route directions and passenger lists. This makes it easy for drivers to be able to view student photos when driving students.





The new 1.69 release of Athena includes a new function that will automatically select mirrored runs. Users can select any combination of unassigned runs, clicking the "Select Mirrors" button and the system will attempt to select other runs in the context to the user's selected runs by comparing the stops on runs. Runs that have stops with a 75% match between them should be considered mirrored

Selecting Mirrors for 11 selected unassigned runs Found mirrors for 4 of the 11 selected unassigned runs Selected 4 of them, 0 were already selected						
Run ID	Mirrored Run ID	Mirror %	Action			
03.073	SUPER.03.173	92.86	Selected It			
02.S01-C	02.P01	90.00	Selected It			
05.073	05.173	84.44	Selected It			
02.S01	02.P01	83.33	Selected It			



Standard Report Updates

Within Athena 1.69 reports include many new and exciting features.

- 1. Users will now be able to schedule exported standard reports for students, runs, routes, and schools.
- 2. Scheduled reports will now be able to export with custom file names.
- 3. Users are now able to export standard reports directly to their SFTP, allowing additional district admins, who access the SFTP to view necessary exported reports.

Edit Schedule					
Schedule					
One Time	Start Date *	Scheduled Time *			
O Daily	MM/DD/YYYY	HH:MM			
O Day(s) of the Week					
Filter Condition *	Configure Report *	-			
	•	•			
Export Report to S3					
	Cancel Save				





Index: Linked Training Resource Guides



<u>Athena School Utilities Training Guide</u>



<u>Athena Routes Training Guide</u>



Athena Runs in Data Management Training Guide



<u>Athena Schools Training Guide</u>



<u>Athena Stops Training Guide</u>



<u>Athena Students Training Guide</u>



Athena Student Import Training Guide



<u>Athena User Interface Training Guide</u>

